## Sunset Valley Orchids 2017 Spring Newsletter – Growing Catasetums

For most parts of the country, it's finally spring! Your Catasetinae should be or are just getting started to grow. Most of you along the southern edge of the country have already started watering and fertilizing. I am hearing reports from many Southern growers that most of the new growths are 6"-12" tall with new roots 3"-6" long. This is the time to start watering! The growers farther north (myself included) may still have a few weeks until the new roots are 3"-6" long. Remember: not all Catasetinae come out of dormancy at the same time, so you may have some plants showing well-developed roots while others will be just starting to root. Begin watering and fertilizing those plants that are ready and hold off on the ones still needing more time; this is a good practice to develop.

I start the watering season using ½ tsp fertilizer per gallon of water, and then, as the days get longer and the temperatures warm up in late June and early July, I increase the fertilizer to 1 tsp per gallon through August, before switching back to ½ tsp from September through October.

Don't forget that Catasetinae prefer to be re-potted or divided with the onset of new growth just before the new roots start to show.

Early in the growing season is when spider mites can get a foot-hold on your plants. Be diligent and check the undersides of the new leaves regularly. If mites are detected, spray immediately. They can quickly get out of control is early action is not taken!

Catasetinae like lots of light and air movement. I keep mine under 50% shade with lots of air movement day and night.


Ideal temperatures in early spring are 60 degree nights and 75-85 degree days, with humidity between 40% and 60%.

The new 2017 Catasetinae offering is really amazing. Never before has there been such a comprehensive list of high-quality species and hybrids available for sale. It has taken many years to collect, select, and develop these breeding lines. The excellence of the breeding stock is without compare, and these plants will set the new standard for flower quality, vigor, and your

enjoyment. The focus this year has been in five areas: Cycnoches, Mini-Catasetums, Species, Mormodias, and Fredclarkearas.


I expect to have the **new Catasetinae list ready in late June**. Start saving your \$'s now, the new list is that good!

Here are some pictures showing root development and when to start watering and fertilizing.




No water, growth just started

No water, roots too short



Start watering now, roots 4"- 6" long and into the media



Fully rooted plant, top growth 10" water and fertilize regularly



See Fred Clarke's website, <u>SunsetValleyOrchids.com</u> for a great selection of Catasetums and related genera.

Reprinted with permission, Fred Clarke, Sunset Valley Orchids.